

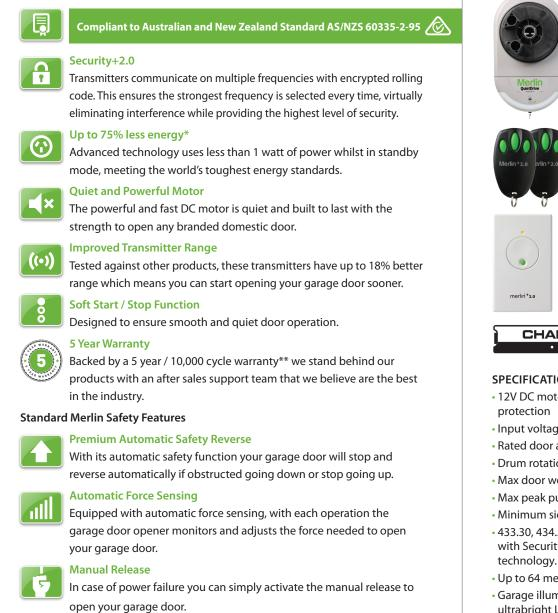


QuietDrive



DOOR TYPES: residential rolling garage doors **DOOR SIZE:** up to 16.5m²

Key Benefits



*when compared to other available products ** conditions apply




SPECIFICATIONS

- 12V DC motor with thermal overload
- Input voltage: 240V AC
- Rated door area up to 16.5m²
- Drum rotations: 4.5
- Max door weight: up to 100kg
- Max peak pulling force: 500 N
- Minimum side room 45mm
- 433.30, 434.54, 433.92 MHz AM radio with Security+2.0 encrypted rolling code
- Up to 64 memory registers
- Garage illumination: 6 standard ultrabright LEDs
- Noise rating 1M : 59DB


QuietDrive





Door height: 4.5m, 3.0m, 2.3m Door width: 2.2m, 4.0m, 5.4m Single dwelling, max door weight: up to 80kg

TYPICAL INSTALLATION



OPTIONAL ACCESSORIES





Premium+ four channel transmitter E960M

MO715RO37

Wall or visor mounted three channel transmitter E943M



Wall or visor mounted single channel transmitter E940M



Wireless keypad E840M



Protector system safety beam sensors 774ANZ

CHAMBERLAIN

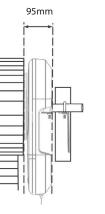
The World's Largest Manufacturer of Garage Door Openers

Australia Phone: 1800 638 234 Fax: 1800 888 121 Web: gomerlin.com.au New Zealand Phone: 0800 653 667 Fax: 0800 653 663 Web: gomerlin.co.nz

[™] Trademark of The Chamberlain Group, Inc. [®] Registered Trademark of the Chamberlain Group, Inc. © 2015 The Chamberlain Group, Inc.

95mm

13 seconds (based on a 2.3m high door)



DOOR SPECIFICATIONS

Maximum lifting under spring tension = 20kg
Suitable for steel spring balanced doors

DOOR OPENING AND CLOSING TIMES

13 seconds

